

## **CAUTIONARY STATEMENT**



#### **CAUTIONARY STATEMENT**

This presentation may contain forward-looking statements that are not historical facts. Forward Looking Information includes, but is not limited to, disclosure regarding possible events, conditions or financial performance that is based on assumptions about future economic conditions and courses of action; the timing and costs of future exploration activities on RUA GOLD ("RUA") properties; success of exploration activities; permitting timelines and requirements; requirements for additional capital; environmental requirements; planned exploration and development of properties and the results thereof; planned expenditures and budgets and the execution thereof. Often, but not always, forward-looking statements can be identified by the use of words such as "expects," "plans," "estimates," "intends," "believes," "could," "might," "will", "budget", "scheduled", "forecasts", "anticipates", "potential", "base case" or variations of such words and phrases or statements that certain actions, events or results "may", "could", "would", "might" or "will be taken", "occur" or "be achieved". Forward-looking statements involve known and unknown risks, uncertainties, and other factors which may cause the actual results, performance, or achievements of RUA to be materially different from any future results, performance, or achievements expressed or implied by the forward-looking statements. Forward looking statements or information relates to, among other things, RUA's corporate strategies, mineral resource estimates and plans for further exploration, which will require additional funding. These forward-looking statements are based on management's current expectations and beliefs (including the belief in the accuracy of the resource estimate) but given the uncertainties, assumptions and risks, readers are cautioned not to place undue reliance on such forward-looking statements or information. Information in this presentation is not intended to be a comprehensive review of all matters and developments concerning RUA and RUA GOLD

For additional information on risks and uncertainties, see RUA's most recently filed annual management discussion & analysis ("MD&A"), which is available on SEDAR at www.sedar.com and on RUA's website at www.ruagold.com. The risk factors identified in the MD&A are not intended to represent a complete list of factors that could affect RUA GOLD.

#### **COMPLIANCE WITH NI 43-101**

The technical information in this presentation (the "Technical Information") has been approved by Simon Henderson, COO and Director for RUA GOLD and a Qualified Person under NI43-101 definitions. For readers to understand the information in this presentation, they should read the technical report (available www.sedar.com) in its entirety (the "Technical Report"), including all qualifications, assumptions and exclusions that relate to the information set out in this presentation that qualifies the Technical Information. The Technical Report is intended to be read as a whole, and sections or summaries should not be read or relied upon out of context. The Technical Information in the Technical Report is subject to the assumptions and qualifications contained therein.

Some of the mineral resources at the RUA GOLD Properties are categorized as indicated and some as inferred mineral resources. Mineral resources that are not mineral reserves do not have demonstrated economic viability. Mineral resource estimates do not account for mineability, selectivity, mining loss and dilution. These mineral resource estimates include inferred mineral resources that are normally considered too speculative geologically to have economic considerations applied to them that would enable them to be categorized as mineral reserves. There is also no certainty that these inferred mineral resources will be converted to measured and indicated categories through further drilling, or into mineral reserves, once economic considerations are applied.

# Focus, Location and Timing

## **RUAGOLD**

## **STRATEGY**

- → Targeting under-developed high-grade gold
- → New Zealand District Roll Up
- → Pro-Mining Government



RUA GOLD's projects represent a compelling investment opportunity, underpinned by strategic timing, significant geological potential, and RUA GOLD's proven leadership team.

### Economic

Gold is an increasingly attractive asset for global investors seeking value storage, stability and has seen continuous all-time highs.



## Timing

New Zealand's new Fast-Track Approvals bill streamlines process for mining operations and expedites exploration and extraction.



### **Expertise**

Management brings a history of value creation, supported by a committed board and leadership with deep New Zealand technical expertise.

# **New Zealand is Open for Business**

**RUAGOLD** 

A Rich History of High-Grade Gold in an Emerging Jurisdiction



40M+ oz. Au

NZ's rich production history



# **Fast Track**

NZ Government's new fasttrack approvals bill to expedite mining approvals and permits.



# 2x Exports

Pro-mining Government's 10-year goal to double mining exports.

## **RUAGOLD**

# The Team: A Legacy of Creating Value



RUA GOLD's team is driving an aggressive and focused strategy to capitalize on New Zealand's gold mining potential, recognizing the unparalleled opportunities in their projects.

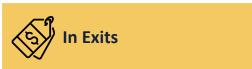
RUA GOLD's team has the experience to extract New Zealand's high-grade gold, having achieved:





\$2.2B+







\$11B+

**150+ Years** 

## **Board and Management**



Chairman

Oliver Lennox-King

Former Chairman of Fronteer Gold and Roxgold with combined +\$3B in exits. Largest shareholder of RUA GOLD.



Director

Paul Criddle

CEO of Capricorn Metals and previously COO of Roxgold. Built and managed multiple gold mines across Australia and Africa.



Director

Mario Vetro

Owner of Commodity Partners. Previously cofounder of K92 Mining. Extensive experience in structuring and advising resource companies.



Director

Tyron Breytenbach

CEO of Lithium Africa Resources, formerly SVP Capital Markets at Aris Mining and Managing Director of Cormark Securities. Geologist with experience in operations and capital markets.





CEO

Robert Eckford

Previously was co-founder and CFO of Aris Mining. Experience in mining across Australia, Africa and South America.



COO

Simon Henderson

Exploration Geologist and specialist in orogenic and epithermal gold systems. Has a long history and strong relationships in New Zealand's with stakeholders.



**CFO & Corporate Secretary** 

Zeenat Lokhandwala

Former CFO of Great Bear Royalties and Director of Finance of Great Bear Resources. Experience in M&A, finance and accounting.



Director

Brian Rodan

43+ years of experience; currently serving as Fellow of the Australian Institute of Mining and Metallurgy Founder and Chairman of Siren Gold

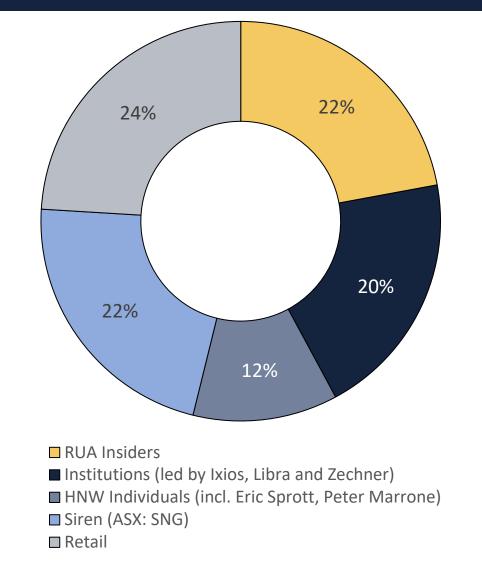
# Capital Structure

**RUAGOLD** 

TSX-V: RUA
OTC: NZAUF

WKN: A40QYC

<b>Common Shares</b>	63.2M
Options 3.4M @ \$0.60 vesting in 2027/2028 0.4M @ \$1.02 - \$1.50 vesting in 2027	3.8M
Warrants  0.4M @ \$1.08 broker warrants July 2026  0.6M @ \$0.60 broker warrants February 2027	1.0M
Fully Diluted	68.0M
Market Capitalization Undiluted using share price of 0.63	C\$40M



# **Exploration in Two Historic High-Grade Gold Districts**

**HAURAKI GOLDFIELD: High-grade Epithermal Gold** 

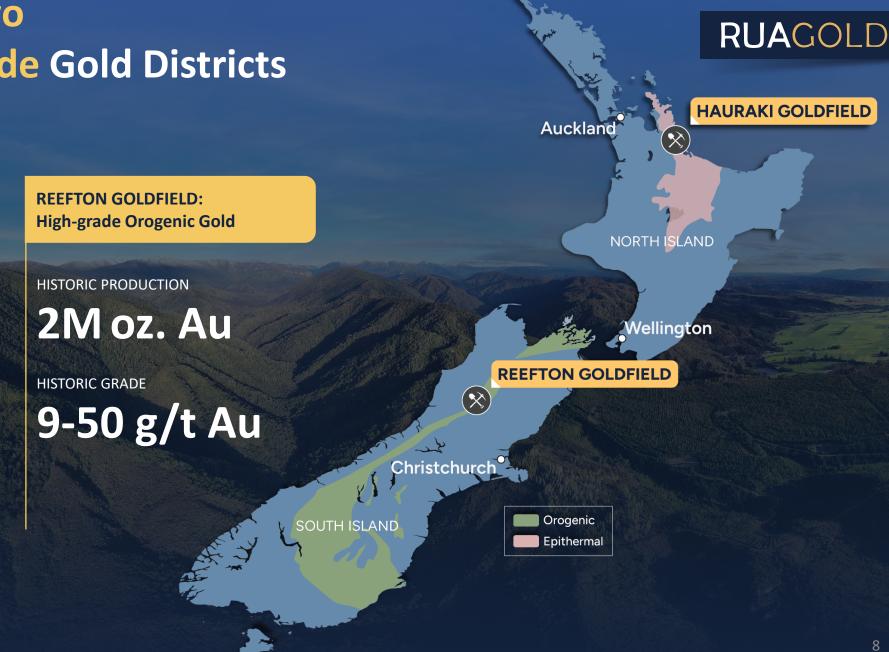
HISTORIC PRODUCTION

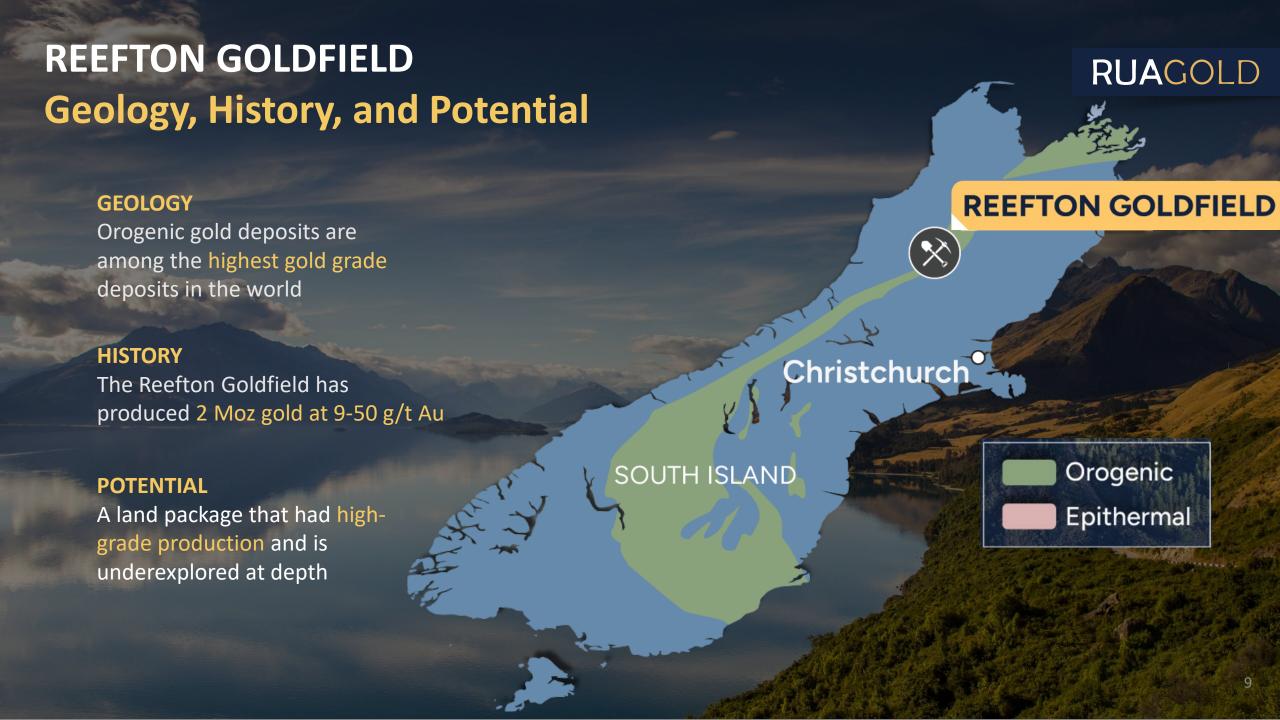
15M oz. Au

60M oz. Ag

HISTORIC GRADE

15-30 g/t Au





# **REEFTON GOLDFIELD District Scale Land Package**

**RUAGOLD** 

AGGRESSIVE DRILL PROGRAM

# **Drill rigs**

currently turning

**SCALE** 

95%

of Reefton tenements

HISTORIC GOLD

~1Moz @ 25g/t

of past production

**ACTIVE NEIGHBOURING MINE** 

**Federation Mining** 

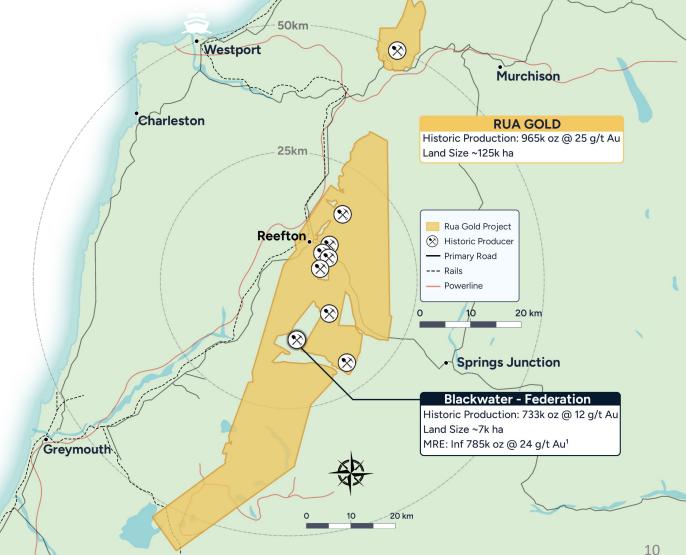
+US\$150M raised

### **US\$30M purchase**

from OceanaGold

#### +785k oz.

Inferred resource<sup>1</sup> Permitted and under construction



**TASMAN SEA** 

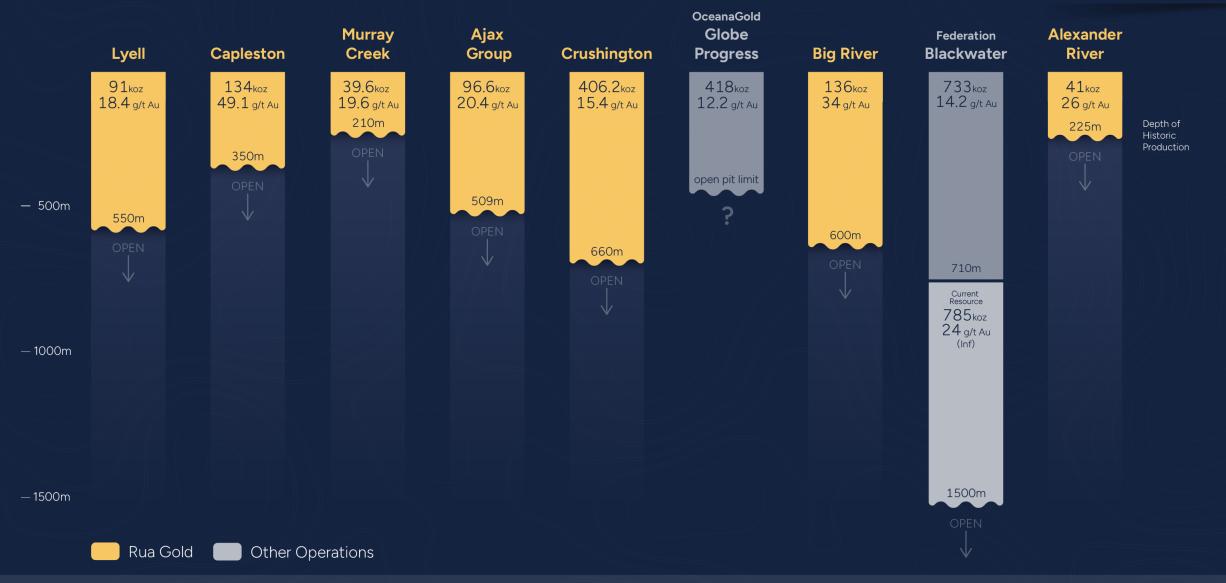
# REEFTON GOLDFIELD Historic Mine Sites

## **RUAGOLD**



### Historic Production of the Reefton Goldfield

## **RUAGOLD**



<sup>✓</sup> Development of the Blackwater Mine (Snowy River Project) demonstrates continuity of **gold mineralization to 1,500m** and potentially beyond

Blackwater provides a blueprint for the RUA combined land package to have the value of 7x "Blackwaters"

# **Active Drilling Program: Auld Creek**

## **RUAGOLD**

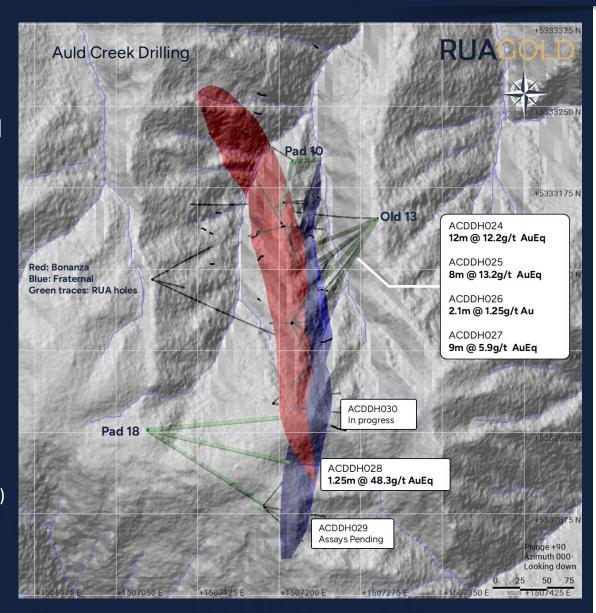
New Zealand's largest antimony resource Current resource at this target is 110k @ 5.2g/t AuEq.

The goal for 2025 is to build inventory of gold ounces and antimony tonnes.

Current phase of drilling commenced in December 2024.

Recent assays (all within 150m of surface):

- O ACDDH024: 12m @ 12.2g/t AuEq (1.9g/t Au & 2.4% Sb)
- O ACDDH025: 8m @ 13.2g/t AuEq (2.2g/t Au & 2.2% Sb)
- o ACDDH026: 2.1m @ 1.25g/t Au
- O ACDDH027: 9m @ 5.9g/t AuEq (5.2g/t Au & 0.16% Sb)
- O ACDDH028: 1.3m @ 48.3g/t AuEq (13.3g/t Au & 8.1% Sb)



# **Active Drilling Program: Cumberland**

## **RUAGOLD**

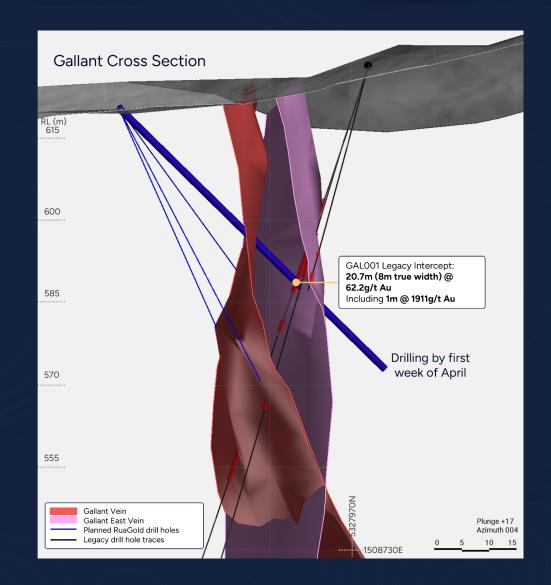
RUA GOLD's #1 ranked VRIFY AI target.

Following up on a previously reported 20.7m @ 62.2 g/t Au (incl 1m @ 1,911 g/t Au (60oz/t)).

Drilling commenced in April, results expected by end April/early May.

The Cumberland structural zone has emerged as a standout target from the early stages of the Company application of the VRIFY AI tool.

We will systematically test the remainder of the Cumberland gold camp targeting the 7 historic mines in a 2.2km long north-northwest trending zone of quartz veins and shearing.



## **REEFTON GOLDFIELD**

RUAGOLD

A forgotten historic gold mining district Now RUA GOLD is back as the dominant player





Historic production of over 2Moz @ 9-50g/t Au

2024
RUA GOLD Is Bringing Reefton Back

## **HAURAKI GOLDFIELD**

# A Cornerstone of New Zealand Gold Mining

#### **GEOLOGY**

Epithermal gold deposits are among the highest gold grade producers in the world

#### **HISTORY**

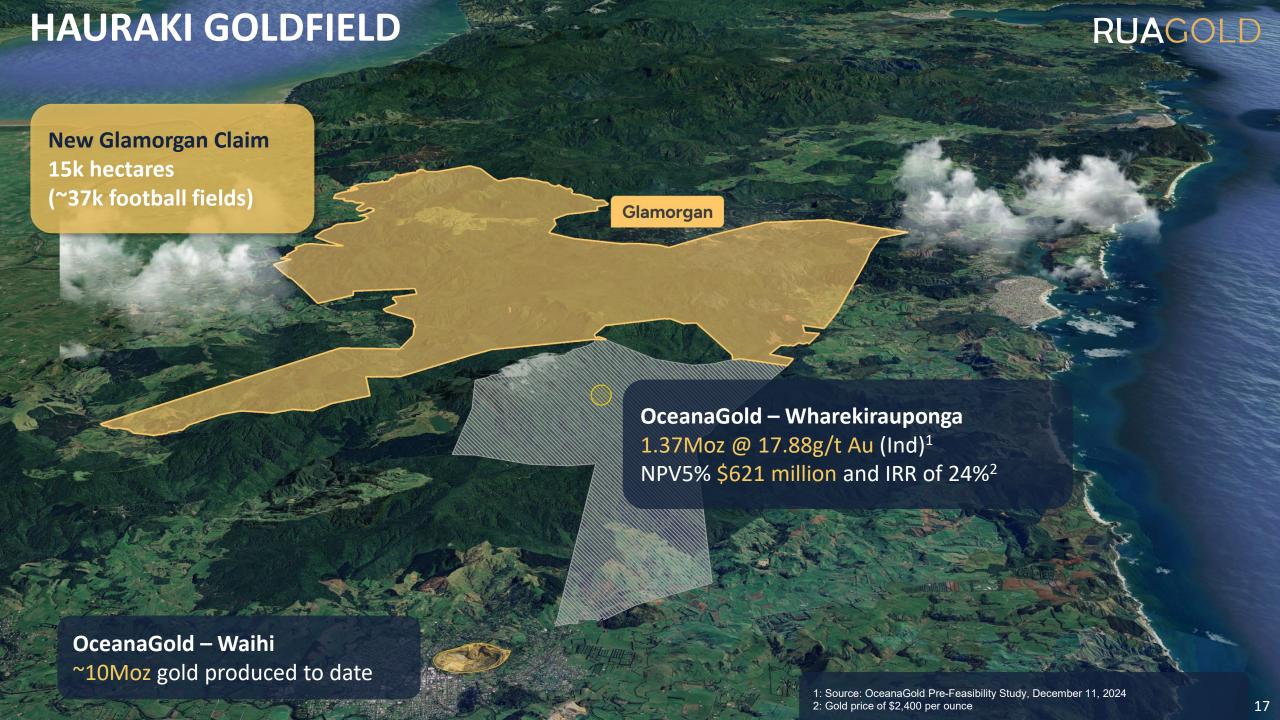
The Hauraki Goldfield has produced 15M+ oz gold and 60M+ oz silver

#### **PRODUCTION**

Neighboring mines are already producing significant amounts of high-grade gold



Christchurch •



# HAURAKI GOLDFIELD: Glamorgan Classic Features of Major Epithermal Au/Ag System

## **RUAGOLD**

**+4KM** 

Untested zone of silicification, veining and alteration

Up to

95 g/t Au

Rock samples on surface

Gold in soils over 4km length

>50ppb

**ACTIVE NEIGHBOUR** 

Wharekirauponga (WKP)

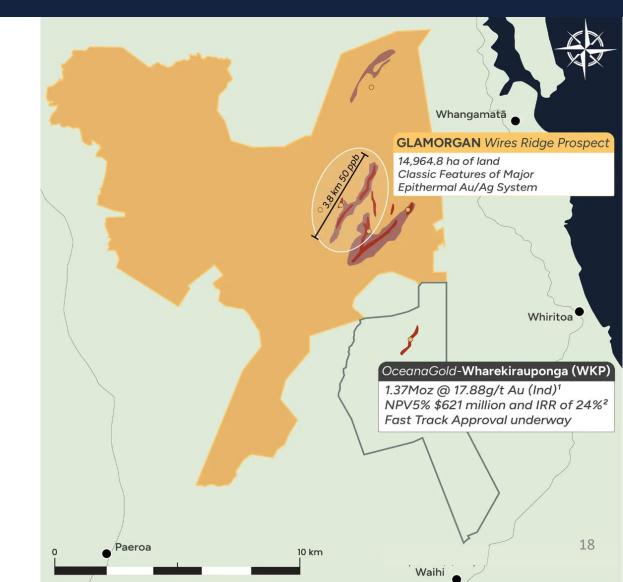
# Adjacent

from Glamorgan

1.37Moz @ 17.88g/t Au (Ind)<sup>1</sup>

PFS published in December 2024 NPV<sub>5%</sub> of \$621 million<sup>2</sup> IRR of 24%<sup>2</sup>

Included in the Fast Track Approval Process



2: 2: Gold price of \$2,400 per ounce

<sup>1:</sup> Source: OceanaGold Pre-Feasibility Study, December 11, 2024

# A PROVEN TEAM, IN NEW ZEALAND, RIGHT NOW, READY TO DO IT AGAIN...



#### WE KNOW NEW ZEALAND

Majority of our board and management have experience in New Zealand

#### **WE KNOW GOLD**

\$11B+ in exits, 55+ years of experience in gold mining

#### WE KNOW HOW TO FIND AND MINE GOLD

8 mines taken to production by team members

#### **NEW ZEALAND IS READY**

Pro-mining NZ Government fast tracking approvals for mining companies

#### THE MARKET IS READY

Gold prices are hitting all time highs

RUAGOLD

TSX-V: **RUA**OTC: **NZAUF** 

WKN: A40QYC

#### **Robert Eckford**

CEO and Director email: <a href="mailto:reckford@ruagold.com">reckford@ruagold.com</a>

#### Zeenat Lokhandwala

CFO and Corporate Secretary email: <a href="mailto:zlokhandwala@ruagold.com">zlokhandwala@ruagold.com</a>

1055 West Georgia Street, Suite 1500 Vancouver BC, V6E 4N7, Canada

